

Understanding Composition



Creating Meaningful Compositions



Good Composition

- Tells a story about a subject.
- An emotional and visual entry point into a scene.
- Opportunity to use ones artistic vision.







3 Stages of Composition



Something that the viewer is drawn to immediately
















1: Focal Element




Something that the viewer is drawn to immediately

Natural Focal Elements:


- 1. High Contrast
- 2. Saturation
- 3. Camera Focus
- 4. Motion
- 5. Faces or Figures

Focal Element influencers:


- 1. Guiding Lines
- 2. Framing












Why it works:

- Contrast (silhouette)
- Human Figure
- Leading lines
- Motion
- Framing









Why it works: • Leading lines • Symmetry • Contrast • Shapes • Framing

C. M. C. M. C. C.

and and

- Framing •



The organization of elements based on a rule.



The organization of elements based on a rule.

- Rule of thirds
- Lines
- Patterns
- Shapes
- Filling the frame
- Frame within Frame

Structure Example: Rule of Thirds












Leading lines





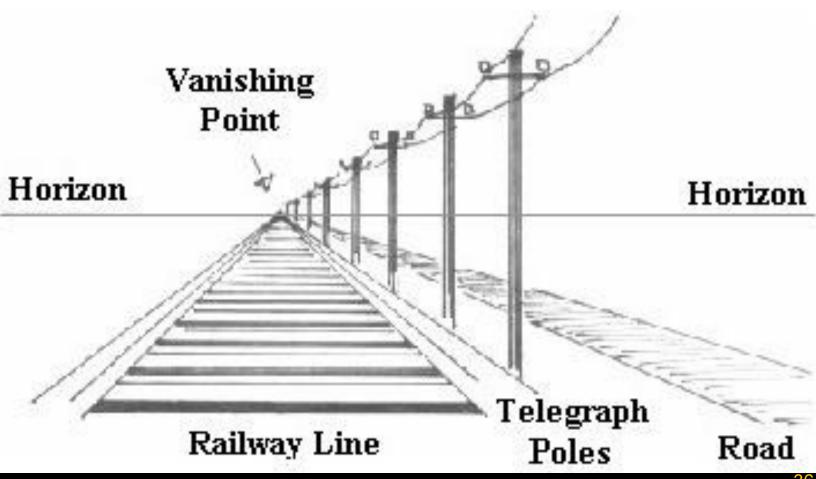




"Something tells me we should go this way"

Leading lines

One-Point Perspective















Pattern





Pattern


















Shapes/Patterns

Triangles



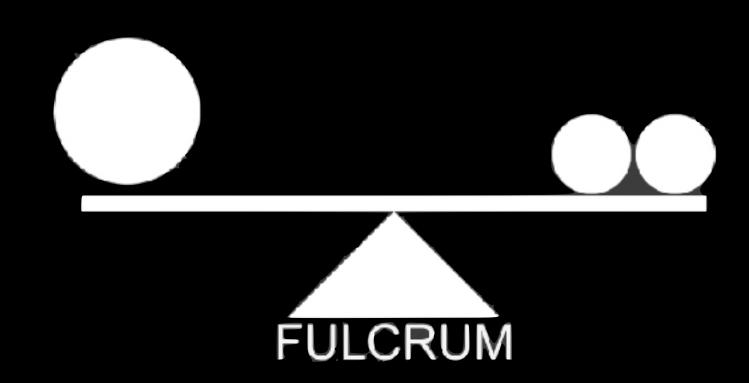




3: Balance

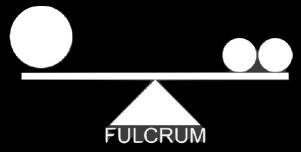


Ensuring that the visual 'weight' of the image is balanced




Balance






Balance














Filling The Frame











Frames within frames



















Assignment #1: Composition DUE DATE: Tuesday Aug 4 @ 11:59PM

Shoot examples of the following visual principles. Shoot only new pix for this assignment. At least 3 pictures per principle.

- 1. Rule of thirds (must use a person in the shot)
- 2. Leading Lines
- 3. Patterns
- 4. Shapes
- 5. Filling the frame (person or object)
- 6. Frame within Frame
- 7. Balance (use your best judgement)

DO NOT use previously taken images!